RENAULT TRUCKS TRAFIC





TAKE THE ROAD WITH RENAULT TRUCKS

Driving with Renault Trucks means choosing a partner committed to supporting you, whenever you need it.

It means being able to select the most effective and technical solution. It means being able to choose trucks that are functional, efficient and comfortable.

It also means choosing easy to use, tried and tested technologies that are right for your business.

It involves building a strong, warm and lasting partnership.

It means making the right choice.



→ PIONEERS SINCE 1894


Marius Berliet designed his first engine back in 1894. Louis Renault founded the Renault Frères company in 1898. With this heritage of excellence in the production of trucks in France, Renault Trucks is carrying on a long tradition of expertise and innovation that saw the appearance of the first electric truck in 1923 and the flat platform cab in 1990. We put businesses on the road to high performance. From 2.8 tonnes to 120 tonnes, Renault Trucks is the only truck manufacturer that offers an expansive range of vehicles that can support any business need.







→ COMMITTED TO THE FUTURE



We can provide the right transport solution at the right time with the right energy solution, with minimal environmental impact. Renault Trucks provides solutions to efficiently reduce pollution and $\rm CO_2$ emissions: optimised diesel engines and biofuels, 100% electric trucks as well as a range of services promoting strong environmental performance.

→ RESPONSIBLE MANUFACTURER

As a member to the UN Global Compact, Renault Trucks is committed to reducing its impact on our climate and to using resources and conducting business in a responsible manner. Renault Trucks has had its social responsibility audited by the independent Ecovadis organisation, which has ranked it among the best performing companies in its sector.





THE TRAFIC RED EDITION - ONLY AT RENAULT TRUCKS

For more than 35 years, Renault Trucks has supported business by putting its heavy truck expertise at the service of professionals that drive commercial vehicles. Explore the Trafic Red EDITION, which puts the finishing touches to Renault Trucks' range of commercial vehicles.

ACROSS THE ENTIRE TRAFIC RANGE





KEY STANDARD FEATURES OF THE TRAFIC RED EDITION

EXTERIOR

- Chrome grille
- Half-painted front bumper
- Body-coloured rail covers and light mounts

INTERIOR

- Chrome effect dashboard
- Refrigerated glove compartment
- Wireless smartphone charger
- Carbon fabric upholstery
- Manual air-conditioning
- Cruise control with downhill braking + speed limiter
- Automatic activation of headlights and windscreen wipers













TRAFIC RED EDITION - EXCLUSIVE TO RENAULT TRUCKS

Optional extras to add to the standard Trafic Red EDITION to provide a premium experience.









KEY STANDARD FEATURES OF THE TRAFIC RED EDITION EXCLUSIVE

AN EXCLUSIVE EXTERIOR DESIGN

- Uniform colour across the whole vehicle body
- Exclusive diamond-cut alloy wheels
- Aluminium load sill
- Fog lamps
- 5 colours, including 4 metallic
- Unique red livery

ENHANCED DRIVING COMFORT

- Driver's seat with lumbar adjustment and armrest
- Folding passenger seat with shelf and storage
- Non-brushed aluminium grain dashboard
- Geometric fabric upholstery
- 4.2" colour main display
- 8" screen and smartphone mirroring
- Synthetic leather steering wheel
- LED cab lighting
- Hands-free card
- Red rubber matting

ING

- DELIVERY pack:
- 270° panelled rear doors (L2H1)

A LOADING AREA DESIGNED

FOR PROFESSIONALS

- Panelled partition and hatch (van)
- LED loading lights









EXPERTS AT YOUR SIDE

You can rely on a whole network of Renault Trucks professionals. With almost 1400 service points across Europe, there will always be a dealer near you.

FAST & PROFESSIONAL, SPACE DEVOTED EXCLUSIVELY TO COMMERCIAL VEHICLES:

- → Expert, trained technicians
- → Extended opening hours, including Saturday mornings*
- → Fast appointments for repairs and maintenance

*May vary by dealership.



QUALITY PARTS AND RELIABLE SERVICE FOR PEACE OF MIND AT WORK



3 YEARS / 100,000 MILES EXTENDED WARRANTY COVERING PARTS AND LABOUR.

3 years parts, breakdown and towing warranty for all operations carried out at an approved Renault Trucks repairer.



ORIGINAL PARTS PACKAGE

Quality original parts: reliable, strong and approved to maintain vehicle performance.




EXCHANGE PACKAGE

Reconditioned parts available to maintain your vehicle performance by giving them a second life.



24/7 BREAKDOWN SERVICE

With a network of experts capable of responding to your needs in 16 languages, a coordinator will be your exclusive point of contact for any work that has to be done. Breakdowns are dealt with by specially trained roadside technicians who use special vehicles and work with dedicated diagnostic tools.

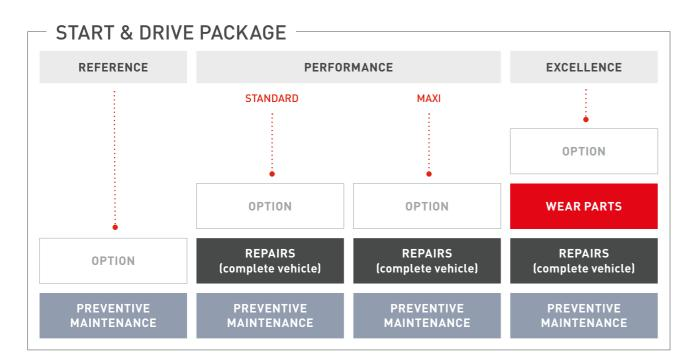


KEEP COSTS DOWN WITH OUR TAILOR-MADE PACKAGES

MAINTENANCE PACKAGES

Our prices are fixed in advance and repairs are carried out using original parts to guarantee the performance of your work vehicles.

MAINTENANCE CONTRACT PACKAGES







ALL-IN-ONE FINANCING

Renault Trucks Financial Services offers a number of financing plans (traditional credit, leasing and hire purchase), as well as tailor-made insurance products. Our all-in-one package gives you complete control over your total cost of ownership - with no nasty surprises.












> TRAFIC RED EDITION

> SERVICE CONTRACTS
(Standard, Performance & Excellence)

> FINANCING AND INSURANCE





OPTIMISE YOUR FUEL CONSUMPTION

Our latest generation 2.0 litre Euro 6 Step E engine offers optimised fuel consumption and reduced emissions output.





150 PS ENGINE



GEARSHIFT ASSISTANCE to optimise fuel consumption.



STOP & START SYSTEM standard on all engines.



DRIVE MODEstandard on all models with manual transmission to reduce fuel consumption.




CUSTOM-MADE DESIGN

You can organise the interior of your commercial vehicle to suit your business needs. Everything in its own place!

CAREFULLY-DESIGNED INTERIOR:

- → Outstanding payloads of up to 1300kgs
- → Hatch under bench seat allowing up to 4.15m loads
- → Bench seat with storage
- → Internal ladder rack (optional)
- → 1 or 2 side load doors
- → Low or high roof options







READY TO GO FOR ALL TRADES...

The Trafic Red EDITION is available in a variety of models - van, double cab, platform cab or combi to meet the needs of your business. Using special equipment (engine power take-off, additional wiring unit and body adaptation unit), Renault Trucks makes it easy to transform your vehicle.





... AND TO CARRY OUT ALL KINDS OF WORK





TRACTION CAPACITY

→ Ability to tow up to 2.5 tonnes

A COMBI MODEL FOR TRANSPORTING PASSENGERS

- → Up to 9 people and their luggage
- → Superb comfort for both driver and passengers



SAFELY CARRY ANY TYPE OF PAYLOAD

The Renault Trucks Trafic's shape and modular structure, guarantees the best load length on the medium commercial vehicle market.

MAXIMUM EFFECTIVE VOLUME

8.9 m³

→ MAXIMUM EFFECTIVE HEIGHT 1.9 m → MAXIMUM EFFECTIVE LENGTH 4.15 m → PAYLOAD up to 1300 kg



→ AN INTERIOR DESIGNED TO TRANSPORT YOUR EQUIPMENT SAFELY

A latch on the left door* and side lashing hooks to safely transport long items.

*standard on H1 single cab models



...AND MAKE DELIVERIES WHERE YOUR CUSTOMERS NEED THEM

With the Renault Trucks Trafic, you can meet your customers' every need at all times, in any environment!

HIGH-EFFICIENCY LOADING AND UNLOADING CAPABILITIES

- → 180° or 270° rear doors
- → Tail gate (optional)
- → Twin side doors (optional)



+

EVEN IN THE MOST CROWDED OR HEIGHT RESTRICTED AREAS

REDUCED WIDTH AND HEIGHT

→ Height: 1.97 m

→ Width: 1.95 m


SMALL TURNING CIRCLE

→ 6.2 m



ON BOARD COMFORT

You can even turn your cab into a functional and convenient mobile office.






Fold-down centre backrest provides a stable and convenient work surface



Folding bench seat



Induction charger for smartphones



Up to 88 litres of storage space



8" touch screen with smartphone mirroring



Refrigerated glove compartment

EVERYTHING WITHIN REACH

In-cab controls are all situated within easy reach to deliver a high degree of driver usability. Driving aid systems and an automated gearbox allow the driver to concentrate on the task at hand.



DRIVING COMFORT

A driver's cab designed to provide a good field of vision in built-up areas.

- 1 LARGE WINDSCREEN
- 2 LED HEADLAMPS
- 3 VARIETY OF CAB TRIMS
- 4 SUN SHADE WITH BLIND SPOT WARNING









Driver assistance technology and different braking systems protect people and cargo. Various items of equipment and accessories further enhance driver safety.



→ ELECTRONIC STABILITY CONTROL - ESC

This safety system allows the driver to maintain directional control and prevents the vehicle from overturning in dangerous situations.



FRONT AND REAR RADAR

Audible warning signals are emitted when an obstacle is detected.



→ LANE DEPARTURE WARNING

An audible warning signal alerts the driver of unintentional drifting from the vehicle's trajectory.



→ EXTENDED GRIP

Electronic management for all types of terrain (sand, snow, mud, etc.), is available as standard on both rearwheel drive and front-wheel drive models.



→ HILL START ASSIST

The brakes are held for a few seconds after releasing the pedal to make hill starts easier.



→ CROSSWIND ASSISTANCE

This system helps the driver to stay in lane when experiencing crosswind.



→ BLIND SPOT WARNING

The driver is warned of hazards in the blind spot using a light signal in the wing mirrors.



EMERGENCY BRAKING (AEBS) AVAILABLE ACROSS THE RANGE



ADAPTIVE CRUISE CONTROL

to help vehicles maintain a safe following distance and automatically adjusts the speed of the vehicle below the set one.



→ ROAD SIGN DETECTION

To recognise traffic signs and keeping the driver informed of speed limit changes and other important road information.

TECHNICAL SPECIFICATIONS

VARIOUS MODELS

→ L1H1 VAN



→ L2H1 VAN



→ L2H2 VAN



COLOURS SOLID LACQUER COLOURS



Glacier White



Urban Grey



Cumulus Blue



Magma Red

→ L2H1 DOUBLE CAB VAN

→ L2H1 COMBI

→ L2 PLATFORM CAB





Carmin Red

FINISHES

RED EDITION



EXTERIOR DESIGN

Chrome radiator grille - Half-painted front bumper, body-coloured side





RED EDITION EXCLUSIVE




EXTERIOR DESIGN

Chrome radiator grille - semi-painted front bumper, body-coloured side hatch rail, light mounts, side guards, rear bumper and mirrors, Red EDITION stickers




UPHOLSTERY Carbon grey fabric



WHEEL RIMS Metal 16" standard hub casing



UPHOLSTERY Black geometric fabric



WHEEL RIMS Aluminium 17"











METALLIC COLOURS



Highland Grey



Midnight Black

ACCESSORIES







Roof rack solutions



Door sill concealing panel



Red EDITION mat



Foot board



Red EDITION covers



Side hatch lock



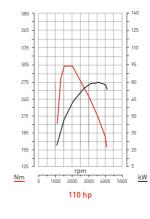
EWP cargo lining to floor and sides

RANGE OVERVIEW

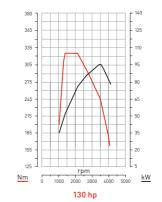
	Van		Double cab van	Platform	9-seater Combi
	L1H1 L2H1	L1H2 L2H2	L1H1 L2H1	L2	L1H1 L2H1
Equipment level	Red EDITION Red EDITION EXCLUSIVE	Red EDITION	Red EDITION Red EDITION EXCLUSIVE	Red EDITION	Red EDITION
Manual gearbox engine	110 hp 130 hp 150 hp 170 hp	150 hp 170 hp	110 hp 130 hp 150 hp 170 hp	150 hp 170 hp	150 hp
Automated dual clutch engines	150 hp 170 hp	-	150 hp 170 hp	-	150 hp 170 hp
GCW	L1H1: 3T L2H1: 3T1	ЗТ	3T	3T	2T8

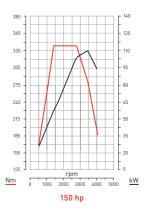
POWER TRAIN

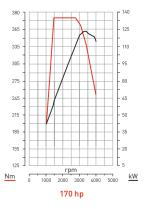
	110 hp Stop & Start	130 hp Stop & Start	150 hp Stop & Start	170 hp Stop & Start	
Engine capacity	4 cylinders / 2.0 L / Single Turbo				
Maximum power at 3500 rpm	81 kW	96 kW	110 kW	125 kW	
Maximum torque at 1500 rpm	300 Nm	320 Nm	350 Nm	380 Nm	
Type of injection	Common Rail Direct Injection (2500 bar)				
Tank Capacity (Fuel / AdBlue)	80 L / 24.7 L				
Transmission	Manual 6-speed	Manual 6-speed / EDC6 dual clutch			
Standard	EURO 6 D-FULL				
Cycle	WLTP (Worldwide harmonized Light vehicles Test Procedures)				
Fuels compliant with European standards with which the engines of	B10 : EN16734 complia	fuel containing up to 7% fatty a	atty acid methyl esters by volu		



compatible





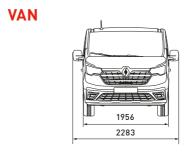


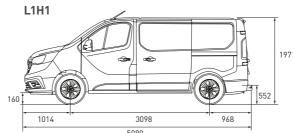
WEIGHTS AND DIMENSIONS

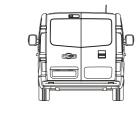
VAN / DOUBLE CAB VAN

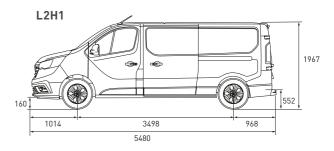
	Van				Double cab	van
FRONT-WHEEL DRIVE	L1H1	L1H2	L2H1	L2H2	L1H1	L2H1
GCW	3 t	3 t	3.1 t	3 t	3 t	3 t
External dimensions						
Overall length	5080 mm		5480 mm		5080 mm	5480 mm
Long overhang	1014 mm					
Wheelbase	3098 mm		3498 mm		3098 mm	3498 mm
Rear overhang	968 mm					
Overall width / with wing mirrors	1956 / 2283 mm					
Total height	1971 mm	2495 mm	1967 mm	2498 mm	1971 mm	1967 mm
Turning circle, kerb-to-kerb / wall-to-wall	6.2 / 6.4 m		6.9 / 7.18 m		6.2 / 6.4 m	6.9 / 7.18 r
Min. ground clearance	160 mm					
Weight and loads						
Net Payload (Inc. driver at 75 kg and 90% full fuel)	976 kg	902 kg	1,144 kg	865 kg	TBA	TBA
Max. load on front axle	1625 kg					
Max. load on rear axle	1650 kg					
Maximum towable mass (unbraked / braked) manual gearbox	750 / 2500 kg					
Maximum towable mass (unbraked / braked) EDC	750 / 1800 kg	-	750 / 1690 kg	-	750 / 1800 kg	750 / 1690 kg
Loading area (mm)						
Effective volume	5.8 m ³	6.7 m ³	7.75 m ³	8.9 m ³	3.36 m ³	4.3 m ³
Width x length of bulkhead hatch	510 X 222 mn	510 X 222 mm			-	
Internal effective length / to 1m	2537 mm		2937 mm		2023 / 1340 mm	2423 / 1740 mm
Internal effective floor length including under-seat area / footwell	2950 / 3750 mm		3350 / 4150 mm		-	
Effective height	1387 mm	1898 mm	1387 mm	1898 mm	1387 mm	
Internal effective width	1662 mm					
Width between wheel arches	1268 mm					
Sliding side hatch(es)						
Height	1284 mm					
Width to 100 mm / 600 mm	1030 / 907 mm					
Rear doors						
Height	1320 mm	1820 mm	1320 mm	1820 mm	1320 mm	1820 mm
Width (to 70 mm)	1391 mm					
Loading sill	552 mm					

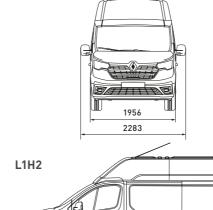
CABS



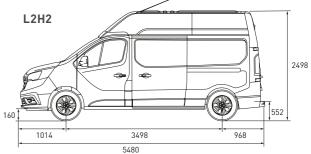




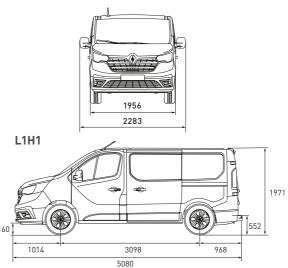




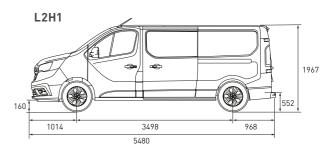




DOUBLE CAB VAN







WEIGHTS AND DIMENSIONS

PLATFORM CAB / 9-SEATER COMBI

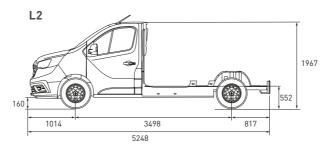
	Platform Cab	9-seater Combi			
FRONT-WHEEL DRIVE	L2	L1H1	L2H1		
GCW	3 t	3 t	3 t		
External dimensions					
Overall length	5248 mm	5080 mm	5480 mm		
Long overhang	1014 mm				
Wheelbase	3498 mm	3098 mm	3498 mm		
Rear overhang	817 mm	968 mm			
Overall width / with wing mirrors	1956 / 2283 mm	1956 / 2283 mm			
Total height	1967 mm	1971 mm	1967 mm		
Turning circle, kerb-to-kerb / wall-to-wall	6.9 m / depending on body	6.2 / 6.4 m	6.9 / 7.18 m		
Min. ground clearance	160 mm	160 mm			
Weight and loads					
Max. load on front axle	1585 kg	1625 kg			
Max. load on rear axle	1650 kg	1650 kg			
Maximum towable mass (unbraked / braked) manual gearbox	750 / 2000 kg	750 / 2500 kg			
Maximum towable mass (unbraked / braked) EDC	-	750 / 1800 kg	750 / 1690 kg		
Effective volume					
8-9 seater model	-	1 m ³	1.8 m ³		
3rd row folded down / removed	-	2.5 / 3.2 m ³	3.4 / 4.1 m ³		
2nd row folded down / removed	-	4.7 / 5.2 m ³	5.7 / 6.0 m ³		
Internal dimensions					
Loading length in 8-9 seater version	-	736 mm	1136 mm		
Loading length 3rd row folded down / removed	-	1152 / 1650 mm	1552 / 2050 mm		
Loading length 2nd row folded down / removed	-	2066 / 2537 mm	2466 / 2937 mm		
ffective height -		1369 mm			
Maximum internal width		1662 mm			
Width between wheel arches	-	1268 mm			
Sliding side hatch(es)					
Height	nt –		1284 mm		
Width to 100 mm / 600 mm	-	1030 / 907 mm			
Rear opening (mm)					
Door height 180° / tailgate	-	1320 / 1295 mm			
Width (to 70 mm)	-	1391 mm	1391 mm		
Loading sill		552 mm			

CABS

PLATFORM CAB

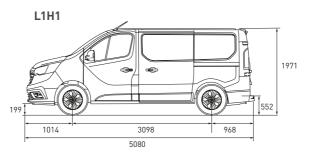




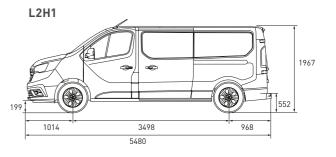


9-SEATER COMBI













We recommend Renault Trucks Oils.

Dimensions and specifications are provided for guidance only.

The manufacturer reserves the right to change them without prior notice.







